# Passport & D Photograph Specifications

### Photograph quality

#### The photographs must be:

- two identical colour photos for passports
- two identical colour or black and white photos for IDs
- not more than one (I) month old
- 35mm in width and 45mm in height
- a close-up of your head and top of your shoulders so that your face takes up 70 - 80% of the photograph
- of high quality with no ink marks or creases and not damaged

#### The photographs must:

- show you looking directly at the camera
- have appropriate brightness and contrast
- be printed on high-quality photo paper







Too close






Blurred Ink marked













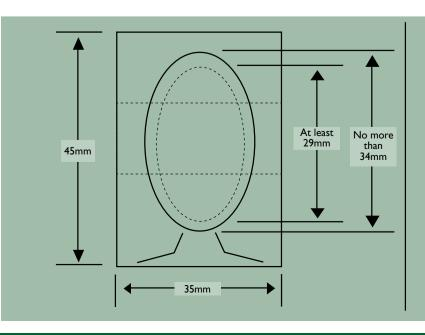
Too dark

Too light



Washed out colour

Pixelated







Department: Home Affairs **REPUBLIC OF SOUTH AFRICA** 





## Style and lighting

#### The photographs must:

- show your natural colour show your eyes open and clearly visible - no hair across your face
- show you facing square onto the camera, not looking over one shoulder (portrait style) or tilted
- show both edges of your face clearly
- be taken with a light grey or plain cream-coloured
- background
- be taken with uniform lighting and not show shadows or flash reflections on your face and no red-eye
- show you alone (no chair backs, toys or other people visible)





Hair across eyes







Eyes closed



Not centred

frames

### **Expression**

#### The photograph must:

Head coverings:

are not permitted except for

religious reasons, but your facial

features from bottom of chin to

- show you looking at the camera with a neutral expression and mouth closed
- no obvious grinning, frowning or raised eyebrows






Flash reflection on skin

Shadows

behind head



Shadows across face


For further information please contact: The Department of Home Affairs at 0800 60 11 90 You can also visit our website


#### www.dha.gov.za

#### Photographic Template

The photographs must:

- be in sharp focus and clear
- have a strong definition between face and background, and
- be printed professionally photographs printed at home are not likely to be of an acceptable quality





Busy



#### **Glasses and head covers**

If you wear glasses:

- the photograph must show your eyes clearly with no flash reflection off the glasses no dark-tinted lenses or heavy
- make sure that the frames do not cover any part of your eyes





lenses



Flash reflection on lenses



covering eyes





too heavy

Wearing a hat Wearing a cap



top of forehead and both edges of your face must be clearly shown







Face covered





Mouth open





Shows

another person

Shows another person



Shown with a toy

## **Black and White Photos**

Black and white photos for IDs must also meet these requirements

